

TG/117/5(proj.5)
ORIGINAL: English
DATE: 2025-03-25

## INTERNATIONAL UNION FOR THE PROTECTION OF NEW VARIETIES OF PLANTS

Geneva

**DRAFT** 

#### **EGG PLANT**

UPOV Code(s): SOLAN\_MEL

Solanum melongena L.

#### **GUIDELINES**

#### FOR THE CONDUCT OF TESTS

#### FOR DISTINCTNESS. UNIFORMITY AND STABILITY

prepared by an expert from the Kingdom of the Netherlands

to be considered by the

Technical Working Party for Vegetables at its fifty-ninth session, to be held virtually from 2025-05-05 to 2025-05-08

Disclaimer: this document does not represent UPOV policies or guidance

#### Alternative Names:\*

Botanical name	English	French	German	Spanish
Solanum melongena L.	Egg Plant, Aubergine	Aubergine	Aubergine, Eierfrucht	Berenjena

The purpose of these guidelines ("Test Guidelines") is to elaborate the principles contained in the General Introduction (document TG/1/3), and its associated TGP documents, into detailed practical guidance for the harmonized examination of distinctness, uniformity and stability (DUS) and, in particular, to identify appropriate characteristics for the examination of DUS and production of harmonized variety descriptions.

#### **ASSOCIATED DOCUMENTS**

These Test Guidelines should be read in conjunction with the General Introduction and its associated TGP documents.

These names were correct at the time of the introduction of these Test Guidelines but may be revised or updated. [Readers are advised to consult the UPOV Code, which can be found on the UPOV Website (www.upov.int), for the latest information.]

TAE	BLE OF	CONTENTS CONTENTS	PAGE
1.	SUBJE	ECT OF THESE TEST GUIDELINES	3
2.	MATE	RIAL REQUIRED	3
3.	METH	OD OF EXAMINATION	3
	3.1 3.2 3.3 3.4 3.5	Number of Growing Cycles Testing Place Conditions for Conducting the Examination Test Design Additional Tests.	3 3
4.	ASSE	SSMENT OF DISTINCTNESS, UNIFORMITY AND STABILITY	4
	4.1 4.2 4.3	DISTINCTNESS	5
5.	GROL	IPING OF VARIETIES AND ORGANIZATION OF THE GROWING TRIAL	5
6.	INTRO	DDUCTION TO THE TABLE OF CHARACTERISTICS	5
	6.1 6.2 6.3 6.4 6.5	CATEGORIES OF CHARACTERISTICS STATES OF EXPRESSION AND CORRESPONDING NOTES TYPES OF EXPRESSION EXAMPLE VARIETIES LEGEND	6 6
7.		OF CHARACTERISTICS/TABLEAU DES CARACTERES/MERKMALSTABELLE/TABLA DE CTERES	8
8.	EXPL	ANATIONS ON THE TABLE OF CHARACTERISTICS	19
	8.1 8.2	EXPLANATIONS COVERING SEVERAL CHARACTERISTICS	
9.	LITER	ATURE	29
10.	TECH	NICAL QUESTIONNAIRE	30

#### 1. Subject of these Test Guidelines

These Test Guidelines apply to all varieties of Solanum melongena L.

#### 2. Material Required

- 2.1 The competent authorities decide on the quantity and quality of the plant material required for testing the variety and when and where it is to be delivered. Applicants submitting material from a State other than that in which the testing takes place must ensure that all customs formalities and phytosanitary requirements are complied with.
- 2.2 The material is to be supplied in the form of seeds.
- 2.3 The minimum quantity of plant material, to be supplied by the applicant, should be:

#### 2500 seeds

The seed should meet the minimum requirements for germination, species and analytical purity, health and moisture content, specified by the competent authority.

- 2.4 The plant material supplied should be visibly healthy, not lacking in vigor, nor affected by any important pest or disease.
- 2.5 The plant material should not have undergone any treatment which would affect the expression of the characteristics of the variety, unless the competent authorities allow or request such treatment. If it has been treated, full details of the treatment must be given.

#### 3. Method of Examination

- 3.1 Number of Growing Cycles
- 3.1.1 The minimum duration of tests should normally be two independent growing cycles.
- 3.1.2 The two independent growing cycles should be in the form of two separate plantings.
- 3.1.3 The testing of a variety may be concluded when the competent authority can determine with certainty the outcome of the test.

#### 3.2 Testing Place

Tests are normally conducted at one place. In the case of tests conducted at more than one place, guidance is provided in TGP/9 "Examining Distinctness".

3.3 Conditions for Conducting the Examination

The tests should be carried out under conditions ensuring satisfactory growth for the expression of the relevant characteristics of the variety and for the conduct of the examination.

# 3.4 Test Design

Each test should be designed to result in a total of at least 20 plants which should be divided between at least 2 replicates.

# 3.5 Additional Tests

Additional tests, for examining relevant characteristics, may be established.

#### 4. Assessment of Distinctness, Uniformity and Stability

#### 4.1 Distinctness

#### 4.1.1 General Recommendations

It is of particular importance for users of these Test Guidelines to consult the General Introduction prior to making decisions regarding distinctness. However, the following points are provided for elaboration or emphasis in these Test Guidelines.

#### 4.1.2 Consistent Differences

The differences observed between varieties may be so clear that more than one growing cycle is not necessary. In addition, in some circumstances, the influence of the environment is not such that more than a single growing cycle is required to provide assurance that the differences observed between varieties are sufficiently consistent. One means of ensuring that a difference in a characteristic, observed in a growing trial, is sufficiently consistent is to examine the characteristic in at least two independent growing cycles.

#### 4.1.3 Clear Differences

Determining whether a difference between two varieties is clear depends on many factors, and should consider, in particular, the type of expression of the characteristic being examined, i.e. whether it is expressed in a qualitative, quantitative, or pseudo-qualitative manner. Therefore, it is important that users of these Test Guidelines are familiar with the recommendations contained in the General Introduction prior to making decisions regarding distinctness.

#### 4.1.4 Number of Plants or Parts of Plants to be Examined

Unless otherwise indicated, for the purposes of distinctness, all observations on single plants should be made on 10 plants or parts of plants taken from each of 10 plants and any other observations made on all plants in the test, disregarding any off-type plants.

#### 4.1.5 Method of Observation

The recommended method of observing the characteristic for the purposes of distinctness is indicated by the following key in the Table of Characteristics (see document TGP/9 "Examining Distinctness", Section 4 "Observation of characteristics"):

MG: single measurement of a group of plants or parts of plants

MS: measurement of a number of individual plants or parts of plants

VG: visual assessment by a single observation of a group of plants or parts of plants

VS: visual assessment by observation of individual plants or parts of plants"):

Type of observation: visual (V) or measurement (M)

"Visual" observation (V) is an observation made on the basis of the expert's judgment. For the purposes of this document, "visual" observation refers to the sensory observations of the experts and, therefore, also includes smell, taste and touch. Visual observation includes observations where the expert uses reference points (e.g. diagrams, example varieties, side-by-side comparison) or non-linear charts (e.g. color charts). Measurement (M) is an objective observation against a calibrated, linear scale e.g. using a ruler, weighing scales, colorimeter, dates, counts, etc.

Type of record: for a group of plants (G) or for single, individual plants (S)

For the purposes of distinctness, observations may be recorded as a single record for a group of plants or parts of plants (G), or may be recorded as records for a number of single, individual plants or parts of plants (S). In most cases, "G" provides a single record per variety and it is not possible or necessary to apply statistical methods in a plant-by-plant analysis for the assessment of distinctness.

In cases where more than one method of observing the characteristic is indicated in the Table of Characteristics (e.g. VG/MG), guidance on selecting an appropriate method is provided in document TGP/9, Section 4.2.

#### 4.2 Uniformity

- 4.2.1 It is of particular importance for users of these Test Guidelines to consult the General Introduction prior to making decisions regarding uniformity. However, the following points are provided for elaboration or emphasis in these Test Guidelines:
- 4.2.2 These Test Guidelines have been developed for the examination of seed-propagated varieties. For varieties with other types of propagation, the recommendations in the General Introduction and document TGP/13 "Guidance for new types and species" Section 4.5 "Testing Uniformity" should be followed.
- 4.2.3 For the assessment of of uniformity of cross-pollinated varieties, a population standard of 2% and an acceptance probability of at least 95% should be applied. In the case of a sample size of 20 plants, 2 off-types are allowed.
- 4.2.4 For the assessment of uniformity of self-pollinated varieties and hybrids, a population standard of 1% and an acceptance probability of at least 95% should be applied. In the case of a sample size of 20 plants, 1 off-type is allowed.
- 4.3 Stability
- 4.3.1 In practice, it is not usual to perform tests of stability that produce results as certain as those of the testing of distinctness and uniformity. However, experience has demonstrated that, for many types of variety, when a variety has been shown to be uniform, it can also be considered to be stable.
- 4.3.2 Where appropriate, or in cases of doubt, stability may be further examined by testing a new seed stock to ensure that it exhibits the same characteristics as those shown by the initial material supplied.
- 5. Grouping of Varieties and Organization of the Growing Trial
- 5.1 The selection of varieties of common knowledge to be grown in the trial with the candidate varieties and the way in which these varieties are divided into groups to facilitate the assessment of distinctness are aided by the use of grouping characteristics.
- 5.2 Grouping characteristics are those in which the documented states of expression, even where produced at different locations, can be used, either individually or in combination with other such characteristics: (a) to select varieties of common knowledge that can be excluded from the growing trial used for examination of distinctness; and (b) to organize the growing trial so that similar varieties are grouped together.
- 5.3 The following have been agreed as useful grouping characteristics:
  - (a) Fruit: length (characteristic 15)
  - (b) Fruit: ratio length/width (characteristic 17)
  - (c) Fruit: shape (characteristic 18)
  - (d) Fruit: main color of skin (characteristic 23)
  - (e) Fruit: secondary color (characteristic 26)
  - (f) Only varieties with Fruit: secondary color present: Fruit: pattern of secondary color (characteristic 28)
  - (g) Fruit: color of flesh (characteristic 37)
- 5.4 Guidance for the use of grouping characteristics, in the process of examining distinctness, is provided through the General Introduction and document TGP/9 "Examining Distinctness".
- 6. Introduction to the Table of Characteristics
- 6.1 Categories of Characteristics
- 6.1.1 Standard Test Guidelines Characteristics

Standard Test Guidelines characteristics are those which are approved by UPOV for examination of DUS and from which members of the Union can select those suitable for their particular circumstances.

#### 6.1.2 Asterisked Characteristics

Asterisked characteristics (denoted by \*) are those included in the Test Guidelines which are important for the international harmonization of variety descriptions and should always be examined for DUS and included in the variety description by all members of the Union, except when the state of expression of a preceding characteristic or regional environmental conditions render this inappropriate.

- 6.2 States of Expression and Corresponding Notes
- 6.2.1 States of expression are given for each characteristic to define the characteristic and to harmonize descriptions. Each state of expression is allocated a corresponding numerical note for ease of recording of data and for the production and exchange of the description.
- 6.2.2 All relevant states of expression are presented in the characteristic.
- 6.2.3 Further explanation of the presentation of states of expression and notes is provided in document TGP/7 "Development of Test Guidelines".

#### 6.3 Types of Expression

An explanation of the types of expression of characteristics (qualitative, quantitative and pseudo-qualitative) is provided in the General Introduction.

#### 6.4 Example Varieties

Where appropriate, example varieties are provided to clarify the states of expression of each characteristic.

# 6.5 Legend

		English		français		deutsch	español	Example Varieties Exemples Beispielssorten Variedades ejemplo	Note/ Nota
1	2	3	4	5	6	7			
		Name of character English	characteristics in en français			Name des Merkmals auf Deutsch	Nombre del carácter en español		
		states of expression		types d'e	expression	Ausprägungsstufen	tipos de expresión		

1 Characteristic number

Growth stage key (if applicable)

7

2	(*)	Asterisked characteristic	- see Chapter 6.1.2
3	Type of expression QL QN PQ	Qualitative characteristic Quantitative characteristic Pseudo-qualitative characteristic	<ul><li>see Chapter 6.3</li><li>see Chapter 6.3</li><li>see Chapter 6.3</li></ul>
4	Method of observation (and typ MG, MS, VG, VS	e of plot, if applicable)	- see Chapter 4.1.5
5	(+)	See Explanations on the Table of Chara	acteristics in Chapter 8.2
6	(a)-(x)	See Explanations on the Table of Chara	acteristics in Chapter 8.1

See Explanations on the Table of Characteristics in Chapter 8.3

# 7. <u>Table of Characteristics/Tableau des caracteres/Merkmalstabelle/Tabla de caracteres</u>

	E	English	f	rançais	deutsch	español	Example Varieties Exemples Beispielssorten Variedades ejemplo	Note/ Nota
1.	QN	VG	(+)					
	Seedlii intensi anthoo colora hypoc	ity of cyanin tion of						
	absent weak	or very					Lydia	1
		eak to weak						2
	weak						Bonica	3
	weak to	o medium						4
	mediur	n					Baluroi	5
	mediur	n to strong						6
	strong						Wase Shinkuro	7
	strong strong	to very						8
	very st	rong						9
2.	QN	VG	(+)	(a)				
	Plant: habit	growth						
	erect						Baluroi, Brigitte, Wase Shinkuro	1
	erect to	semi-erect						2
	semi-e						Birgah, Bonica	3
	semi-e spread							4
	spread						Irene	5
3.	QN	MS/VG		(a)				
	Plant:	height						
	very sh	nort						1
	very sh	nort to short						2
	short						Adona, Mogi, Monstrueuse de New York	3
	short to	o medium						4
	mediur	m					Tudela	5
	mediur	n to tall						6
	tall						Avan, Baluroi	7
	tall to v							8
	very ta	II					Nilo	9

		English	f	rançais	deutsch	español	Example Varieties Exemples Beispielssorten Variedades ejemplo	Note/ Nota
4.	QN	MS/VG	(+)	(a)				
	betwe	dons and st						
	very sl	nort						1
	short						Leticia, TSX-250	2
	mediu	m					Bonica	3
	long						De Barbentane, Hakatanaga	4
	very lo	ng					Nilo	5
5.	QN	VG	(+)	(a)				
	Stem: anthoc	cyanin						
	absent weak	t or very					Blanche ronde à oeuf, Brigitte, Lato	1
	very w	eak to weak						2
	weak						Bonica	3
	weak t	o medium						4
	mediu						Baluroi	5
	mediu	m to strong						6
	strong	to very					Ronde de Valence	7
	strong	to very						8
	very st						Money Maker No 2	9
6.	QN	VG	(+)	(a)				
	Stem:	pubescence						
	very w	eak					Kesia	1
	very w	eak to weak						2
	weak						Baluroi, Wase Shinkuro	3
		o medium						4
	mediu						Abrivado, Bonica	5
		m to strong						6
	strong	to very					Mistral	7
	strong						1	8
	very st	rong					Black Pearl	9

			English	f	rançais	deutsch	español	Example Varieties Exemples Beispielssorten Variedades ejemplo	Note/ Nota
7.		QN	MS/VG		(b)				
	•	Leaf b	olade: size						
		very s	mall					Blanche ronde à oeuf	1
		very s	mall to small						2
		small							3
		small t	to medium						4
		mediu	m					Baluroi	5
		mediu	m to large						6
		large						Bonica	7
		large t	o very large						8
		very la	arge					Giada	9
8.		QN	VG	(+)	(b)				
		of sin							
		absen shallo	t to very w					Baluroi, Bonica	1
		very s	hallow to						2
		shallo						Birgah	3
		shallo	w to medium						4
		mediu	m					Epic, Fabiola	5
		mediu	m to deep						6
		deep						Dalia	7
		deep t	o very deep						8
		very d	еер					Listada de Gandia	9
9.		QN	VG		(b)				
		Leaf b							
		absen weak	t or very					Baluroi	1
		very w	eak to weak						2
		weak						Wase Shinkuro	3
		weak t	to medium						4
		mediu	m					Bonica	5
		mediu	m to strong						6
		strong						Listada de Gandia	7
		strong strong	to very						8
		very s							9

	E	English	f	rançais	deutsch	español	Example Varieties Exemples Beispielssorten Variedades ejemplo	Note/ Nota
10.	QN	VG		(b)				
	Leaf b intens color	lade: ity of green						
	very lig	jht						1
	very lig	to light						2
	light						Black Beauty	3
	light to	medium						4
	mediur						Baluroi, Bonica	5
		n to dark						6
	dark						Purpura	7
	-	very dark						8
4.4	very da							9
11.	QN	MG/VG		(c)				
	Time o	of flowering						
	very ea	arly						1
	very ea	arly to early						2
	early						Lato	3
		o medium						4
	mediur						Bonica	5
		n to late					Monstrueuse de New	6
	late						York	7
	-	very late						8
	very la							9
12.	QL	VG	(+)	(c)				
	Inflore truss	scence:						
	absent	:					Bonica	1
	presen	t					Blanche ronde à oeuf	9
13.	QN	MS/VG		(c)				
	Flower	r: size						
	small						Cima viola	1
		o medium						2
	mediur	n					Monstrueuse de New York	3
		m to large					I UIK	4
	large						Prosperosa	5

		E	English	f	rançais	deutsch	español	Example Varieties Exemples Beispielssorten Variedades ejemplo	Note/ Nota
14.		PQ	VG		(c)				
		Flower	: color						
		white							1
		light pu	ırple					Listada de Gandia	2
		mediun	n purple					Baluroi, Tsudanaga	3
		dark pu	ırple					Ronde de Valence, Senryo Nigo	4
15.	(*)	QN	MS/VG	(+)	(d)			, ,	
		Fruit: I	ength						
		very sh	ort					Blanche ronde à oeuf	1
		very sh	ort to short						2
		short						Birgah	3
		short to	medium						4
		mediun	n					Flavine, Nigral	5
		mediun	n to long						6
		long						Melana, Mistral	7
		long to	very long						8
		very lo						Indira	9
16.		QN	MS/VG	(+)	(d)				
		Fruit: \	width						
		very na						Valentina, White Egg	1
		very na							2
		narrow						Avan, Mistral	3
		narrow	to medium						4
		mediun	n					Oriental, Tasca	5
		mediun	n to broad						6
		broad						Bonica, Tudela	7
		broad t	o very broad						8
		very br	oad					Birgah	9

		I	English	1	français	deutsch	español	Example Varieties Exemples Beispielssorten Variedades ejemplo	Note/ Nota
17.	(*)	QN	MS/VG	(+)	(d)				
		Fruit: length							
		very lo	w					Birgah	1
		very lo	w to low						2
		low						Bonica	3
		low to	medium						4
		mediur	m					Flavine	5
		mediur	m to high						6
		high						Indira, Mistral	7
		high to	very high						8
		very hi	gh					Hakatanaga	9
18.	(*)	PQ	VG	(+)	(d)				
		Fruit:	shape						
		flattene	ed globular					Birgah	1
		globula	ar					Monstrueuse de New York, Purpura	2
		ovoid						Beatrice	3
		obovat	:e					Black King	4
		pear sl	haped					Listada de Gandia	5
		club sh						Baluroi, Mileda	6
		ellipsoi						Scorpio	7
		cylindr						Mirabelle, Tango	8
19.		QN	MS/VG	(+)	(d)				
		Fruit:	size of pistil						
		very sr	nall					Alabaster	1
		small						Baluroi, Wase Shinkuro	2
		mediur	m					Bonica	3
		large						Monstrueuse de New	4
		very la	rae					York Purpura	5
20.		PQ	vG	(+)	(d)			, arpaid	
		Fruit:		, ,	1 ,				
		indente	ed					Pietranera	1
		flattene	ed					Prosperosa	2
		rounde	ed					Baluroi	3
		acute						Tanyeli	4

		E	English	1	rançais	deutsch	español	Example Varieties Exemples Beispielssorten Variedades ejemplo	Note/ Nota
21.		QN	VG	(+)	(d)				
			depth of ation of car						
		absent shallov	to very					Blanche ronde à oeuf, Cristal	1
		shallov	V					Cheryl	2
		mediur	n						3
		deep						Pietranera	4
		very de						Gascona	5
22.		QN	VG	(+)	(d)				
		Only for with cyfruits:							
		absent	to weak					Abrivado, Freia	1
		mediur	n					Hakatanaga	2
		strong						Alya, Gioleta	3
23.	(*)	QL	VG	(+)	(d)				
		Fruit: i	main color I						
		white						Alabaster, Blanche ronde à oeuf, Lato	1
		green						Jewel Jade, Kermit	2
		violet						Diletta, Purpura	3
		purple						Baluroi, Faselis, Jaylo, Lydia	4
24.		QN	VG		(d)				
		with g or pur color:	ity of main						
		very lig	ıht					Green Knight (g), Tsudanaga (p)	1
		very lig	ht to light						2
		light						Bride (v), Jewel Jade (g), Thai Long Green (g)	3
		light to	medium						4
		mediur	n					Leire (p), Prosperosa (v)	5
		mediur	n to dark						6
		dark						Black Top (p), Kermit (g), Patio Baby (v)	7
		dark to	very dark						8
		very da	ark					Faselis (p)	9

		E	English	fı	rançais	deutsch	español	Example Varieties Exemples Beispielssorten Variedades ejemplo	Note/ Nota
25.		QN	VG		(d)				
		Fruit: 9	glossiness		1				
		very we	eak					Long Tom	1
		weak						Prosperosa	2
		mediur	n					Baluroi	3
		strong						Birgah	4
		very st	rong		1			Elisa	5
26.	(*)	QL	VG	(+)		(d)			
		Fruit: s	secondary						
		absent						Baluroi, Patio Baby	1
		presen	t					Kermit, Listada de	9
27.	(*)	QL	VG	(+)		(d)		Gandia, Purpura	
		Fruit: 9	arieties with secondary oresent: secondary						
		white						Lydia, Purpura	1
		green						Kermit	2
		violet							3
		purple				(-1)			4
28.	(*)	QL	VG	(+)		(d)			
		Fruit: s color p Fruit: p	arieties with secondary oresent: pattern of dary color						
		striped						Lydia	1
		flushed	1					Purpura	2
		reticula	ited					Kermit	3
29.		QN	VG		(d)				
		Fruit: o	density of						
		very sp	parse						1
		sparse							2
		mediur	n						3
		dense						Listada de Gandia	4
		very de	ense						5

		English		f	rançais	deutsch	español	Example Varieties Exemples Beispielssorten Variedades ejemplo	Note/ Nota
30.	(*)	QN	VG	(+)	(d)				
		Fruit: g	grooves						
		absent weak	or very					Bonica	1
		weak						Bibo	2
		mediun	n						3
		strong						Black Beauty	4
		very str	ong						5
31.		QN	MS/VG	(+)	(d)				
		Fruit: I pedun	ength of cle						
		very sh	ort					Blanche ronde à oeuf	1
		very sh	ort to short						2
		short						Birgah	3
		short to	medium						4
		mediun	n					Madonna	5
		mediun	n to long						6
		long						Alex, Tanyeli	7
			very long						8
		very lor						Avan	9
32.		QL	VG	(+)	(d)				
		main c violet o Fruit: o	arieties with olor of skin or purple: color of skin neath calyx						
		white						Purpura	1
		green						Hakatanaga, Tsudanaga	2
		violet						Patio Baby	3
		purple						Faselis, Lydia	4

		English		1	français	deutsch	español	Example Varieties Exemples Beispielssorten Variedades ejemplo	Note/ Nota
33.		QN	VG	(+)	(d)				
	•	Fruit:	size of calyx		•				
		very sr	mall					Blanche ronde à oeuf	1
			mall to small						2
		small						Lato	3
		small t	o medium						4
		mediu	m					Baluroi, Bonica	5
		mediu	m to large					Larga Morada	6
		large						Abrivado, Monstrueuse de New York	7
		large t	o very large						8
		very la	rge					Dealmagro, Lucilla	9
34.		QN	VG	(+)	(d)				
		antho	intensity of cyanin ition of calyx						
		absent weak	t or very					Blanche ronde à oeuf, Dourga	1
		very w	eak to weak						2
		weak						Mirval, Tsudanaga	3
		weak t	o medium						4
		mediu	m					Abrivado, Baluroi	5
		mediu	m to strong					Durana Mass	6
		strong						Purpura, Wase Shinkuro	7
		strong strong	to very						8
		very st	rong						9
35.	(*)	QN	VG	(+)	(d)				
		Fruit: calyx	spines on						
		absent	t or very few					Freia, Lato	1
		very fe	ew to few						2
		few						Destan	3
		few to medium							4
		mediu						Bonica, Rioca	5
		medium to many							6
		many						Bibo, Sultane	7
			to very many						8
		very m	ıany						9

		E	English	fr	ançais	deutsch	español	Example Varieties Exemples Beispielssorten Variedades ejemplo	Note/ Nota
36.		QN	VG	(+)	(d)				
		Fruit: c	reasing of						
		absent	or weak					Birgah, Madalena	1
		weak to	medium						2
		mediun	า					Angela, Baluroi	3
		mediun	n to strong						4
		strong						Linda, Listada de Gandia	5
37.	(*)	QL	VG	(+)	(d)				
	Fruit: color of flesh								
	white						Lato	1	
		green						Baluroi	2

#### 8. <u>Explanations on the Table of Characteristics</u>

#### 8.1 Explanations covering several characteristics

Characteristics containing the following key in the Table of Characteristics should be examined as indicated below:

- (a) Plant and stem: observations should be made after the first inflorescence starts to flower and before the start of the harvest, excluding the inflorescence on the first branching.
- (b) Leaf blade: observations should be made after the first inflorescence starts to flower and before the start of the harvest, at the middle third part of the plant and excluding the inflorescence.
- (c) Flower and inflorescence: observations should be made when 50% of the plants of the variety has opened flowers on the second or the third inflorescence. Observations on the flower should be made on fresh, fully opened flowers.
- (d) Fruit: all observations should be made on the first normally developed fruits when the seeds start to develop, and excluding the fruits on the first branching.
- 8.2 Explanations for individual characteristics


#### Ad. 1: Seedling: intensity of anthocyanin coloration of hypocotyl

Observations should be made at full development of the cotyledons, and before transplanting.

#### Ad. 2: Plant: growth habit

This characteristic could be observed when plants are grown under natural conditions. For trials where plants are staked or grown on a wire and pruned, this characteristic can possibly not be observed.

#### Ad. 4: Stem: length between the cotyledons and the first ramification



# Ad. 5: Stem: anthocyanin coloration

Observations should be made on the upper third of the plant.

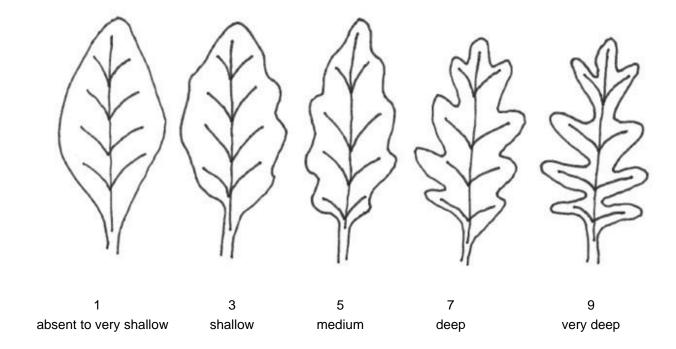
# Ad. 6: Stem: pubescence

See Ad. 5

# Ad. 8: Leaf blade: depth of sinuation of margin

Sinuation of margin is composed by incisions of the leaf margin. It may form some lobing that never reach the midrib.

Observation should be made not involving the undulation of the margin.



## Ad. 12: Inflorescence: truss





absent (one to three)

9 present (more than three)

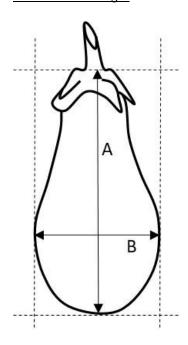
A truss is defined by more than three flowers.

One to maximum three flowers (=not a truss) is noted "absent" and more than 3 flowers (=truss) is noted

"present".

The variety should be recorded as present when most of the inflorescences have clearly more than three flowers.

#### Ad. 15: Fruit: length



A: length

B: width (to be observed at the widest part)

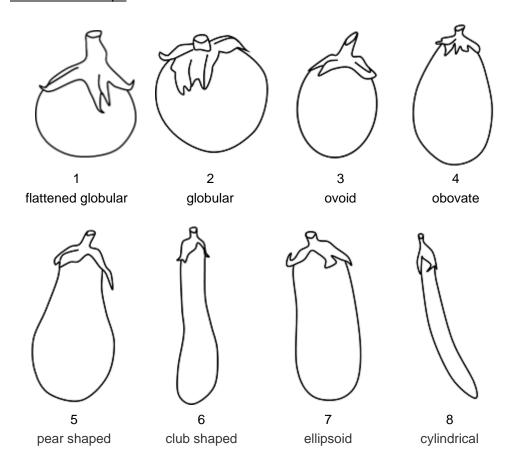
Ad. 16: Fruit: width

See Ad. 15

# Ad. 17: Fruit: ratio length/width

See Ad. 15

# Ad. 18: Fruit: shape




Ad. 19: Fruit: size of pistil scar

Observations should be made on the total area of the pistil scar (circled in red on the picture).




# Ad. 20: Fruit: apex

Observations should be made on lateral view.



Ad. 21: Fruit: depth of indentation of pistil scar



# Ad. 22: Only for varieties with cylindrical fruits: Fruit: curvature


Observations should be made on fruits that have been growing without any obstacles since that can affect the curvature.



# Ad. 23: Fruit: main color of skin

For varieties with pattern on the fruits, the color which occupies the largest area on the fruit is regarded as main color.

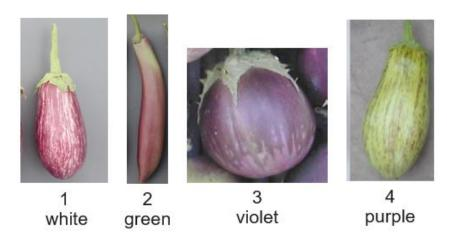
If colors are equal, the darkest color is regarded as main color.



Ad. 26: Fruit: secondary color

Observations on the secondary color should be made without removing the calyx.

## Ad. 27: Only varieties with Fruit: secondary color present: Fruit: secondary color




Ad. 28: Only varieties with Fruit: secondary color present: Fruit: pattern of secondary color

Observations should be made directly after harvest.


Older fruits can appear to be reticulated when in fact they are starting to discolor.

For fruits with flushed pattern of secondary color, the development of the pattern during growth of the fruit is influenced and developed by external light on the fruit, while for fruits with a striped and a reticulated pattern, this pattern is not influenced by external light on the fruit.



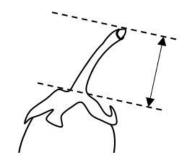


#### Ad. 30: Fruit: grooves



Observations should be made on both the number and depth of the grooves.

# Ad. 31: Fruit: length of peduncle




Ad. 32: Only varieties with main color of skin violet or purple: Fruit: color of skin underneath calyx

Observations should be made on the color of skin underneath calyx, only visible by removing calyx.

# Ad. 33: Fruit: size of calyx


Observations should be made regarding the absolute size of the calyx, regardless the size of the fruit.

# Ad. 34: Fruit: intensity of anthocyanin coloration of calyx




Ad. 35: Fruit: spines on calyx

Observations on the number of spines should be made visually, without counting.



Ad. 36: Fruit: creasing of calyx



absent or weak medium strong

# Ad. 37: Fruit: color of flesh



The green color of the flesh is caused by the presence of chlorophyl, particularly towards the skin.

# 9. <u>Literature</u>

Adinolfi, A., Bianchi, M.: "Caratterizzazione di varieta di Melanzana," Quaderno n. 38 dell'E.N.S.E.

Daunay, M. C., Lester, R. N., Ano, G., 2001: "Eggplant," p. 199-222 in Tropical Plant Breeding (569 p.), Scient. Ed., Charrier, A., Jacquot, M., Hamon, S., Nicolas, D., CIRAD; Science Publishers, Inc., Enfield (US), Plymouth GB, 569 p.

Naktuinbouw and NCSS(/NARO), 2019: Calibration Manual DUS Test for Eggplant

Phillips, R., Rix, M., 1995: "Vegetables", Macmillan Reference Books.

# 10. <u>Technical Questionnaire</u>

TECH	INICAL QUESTIONNAIRE	Page {x} of {y}	Reference Number:	
			Application date: (not to be filled in by th	ne applicant)
		TECHNICAL QUESTIONNAIRE onnection with an application for plant	breeders' rights	
1.	Subject of the Technical Questio	nnaire		
	1.1.1 Botanical name	Solanum melongena L.		
	1.1.2 Common name	Egg Plant, Aubergine		
2.	Applicant			
	Name			
	Address			
	Telephone No.			
	Fax No.			
	E-mail address			
	Breeder (if different from applicant)			

TECH	INICAL QUESTIONNAIRE	Page {x} of {y}	Reference Number:	
_				
3.	Proposed denomination and bree	eder's reference		
	Proposed denomination (if available)			
	Breeder's reference			

TECHNICAL QUESTIONNAIRE Page {x} of {y} Reference Number:

#4.	Informa	tion on the breeding scheme and propagation of the variety		
	4.1	Breeding scheme		
	Variety	resulting from:		
	4.1.1	Crossing		
	(a)	controlled cross	[]	
	(b)	partially known cross	[]	
	(c)	unknown cross	[]	
	4.1.2	Mutation (please state parent variety)		
	4.1.3	Discovery and development (please state where and when discovered and how developed)		
	4.1.4	Other (Please provide details)		

#

TECHNICAL C	QUESTIONNAIRE	Page {x} of {y}	Reference Number:	
1				
4.2	Method of propagating	the variety		
4.2.1	Seed-propagated varie	eties		
	<ul><li>(a) Self-pollination</li><li>(b) Cross-pollination</li><li>(c) Hybrid</li><li>(d) Inbred line</li><li>(e) Other (please proving)</li></ul>	de details)	[ ] [ ] [ ] [ ]	
4.2.2	Vegetative propagation	1		
	(a) Other (state method	d)	[]	
4.2.3	Other (Please provide details	s)	[]	

TECHNICAL QUESTIONNAIRE	Page {x} of {v}	Reference Number:

5. Characteristics of the variety to be indicated (the number in brackets refers to the corresponding characteristic in Test Guidelines; please mark the note which best corresponds).

	Characteristics	Example Varieties	Note
5.1 (3)	Plant: height		
	very short		1 []
	very short to short		2 []
	short	Adona, Mogi, Monstrueuse de New York	3 []
	short to medium		4 []
	medium	Tudela	5 []
	medium to tall		6 []
	tall	Avan, Baluroi	7 []
	tall to very tall		8 []
	very tall	Nilo	9 []
5.2 (6)	Stem: pubescence		
	very weak	Kesia	1 []
	very weak to weak		2 []
	weak	Baluroi, Wase Shinkuro	3 []
	weak to medium		4 []
	medium	Abrivado, Bonica	5 []
	medium to strong		6 []
	strong	Mistral	7 []
	strong to very strong		8 []
	very strong	Black Pearl	9 []
5.3 (12)	Inflorescence: truss		
	absent	Bonica	1 []
	present	Blanche ronde à oeuf	9 []

TECHNICAL QUESTIONNAIRE Page {x} of {y} Reference Number:

	Characteristics	Example Varieties	Note			
5.4 (15)	Fruit: length					
	very short	Blanche ronde à oeuf	1 []			
	very short to short		2 []			
	short	Birgah	3 []			
	short to medium		4 []			
	medium	Flavine, Nigral	5 []			
	medium to long		6 []			
	long	Melana, Mistral	7 []			
	long to very long		8 []			
	very long	Indira	9 []			
5.5 (17)	Fruit: ratio length/width					
	very low	Birgah	1 []			
	very low to low		2 []			
	low	Bonica	3 []			
	low to medium		4 []			
	medium	Flavine	5 []			
	medium to high		6 []			
	high	Indira, Mistral	7 []			
	high to very high		8 []			
	very high	Hakatanaga	9 []			
5.6 (18)	Fruit: shape					
	flattened globular	Birgah	1 []			
	globular	Monstrueuse de New York, Purpura	2 []			
	ovoid	Beatrice	3 []			
	obovate	Black King	4 []			
	pear shaped	Listada de Gandia	5 []			
	club shaped	Baluroi, Mileda	6 []			
	ellipsoid	Scorpio	7 []			
	cylindrical	Mirabelle, Tango	8 []			

TECHNICAL QUESTIONNAIRE Page {x} of {y} Reference Number:

	Characteristics	Example Varieties	Note						
5.7 23)	Fruit: main color of skin								
	white	Alabaster, Blanche ronde à oeuf, Lato	1 []						
	green	Jewel Jade, Kermit	2 []						
	violet	Diletta, Purpura	3 []						
	purple	Baluroi, Faselis, Jaylo, Lydia	4 []						
.8 24)	Only for varieties with green, violet or purple skin color: Fruit: intensity of main color of skin								
	very light	Green Knight (g), Tsudanaga (p)	1 []						
	very light to light		2 []						
	light	Bride (v), Jewel Jade (g), Thai Long Green (g)	3 []						
	light to medium		4 []						
	medium	Leire (p), Prosperosa (v)	5 []						
	medium to dark		6 []						
	dark	Black Top (p), Kermit (g), Patio Baby (v)	7 []						
	dark to very dark		8 []						
	very dark	Faselis (p)	9 []						
9 !6)	Fruit: secondary color								
	absent	Baluroi, Patio Baby	1 []						
	present	Kermit, Listada de Gandia, Purpura	9 []						
.10 27)	Only varieties with Fruit: secondary color present: Fruit: secondary color								
	white	Lydia, Purpura	1 []						
	green	Kermit	2 []						
	violet		3 []						
	purple		4 []						
.11 30)	Fruit: grooves								
	absent or very weak	Bonica	1 []						
	weak	Bibo	2 []						
	medium		3 []						
	strong	Black Beauty	4 []						
	very strong		5 []						

TECHNICAL QUESTIONNAIRE Page {x} of {y} Reference Number:

	Characteristics	Example Varieties	Note
5.12 (35)	Fruit: spines on calyx		
	absent or very few	Freia, Lato	1 []
	very few to few		2 []
	few	Destan	3 []
	few to medium		4 []
	medium	Bonica, Rioca	5 []
	medium to many		6 []
	many	Bibo, Sultane	7 []
	many to very many		8 []
	very many		9 []
5.13 (37)	Fruit: color of flesh		
	white	Lato	1 []
	green	Baluroi	2 []

TECHNICAL QUESTIONN	IAIRE Page {x} of {y}	Reference Number:					
6. Similar varieties and differences from these varieties  Please use the following table and box for comments to provide information on how your candidate variety differs from the variety (or varieties) which, to the best of your knowledge, is (or are) most similar. This information may help the examination authority to conduct its examination of distinctness in a more efficient way.							
Denomination(s) of variety(ies) similar to your candidate variety	Characteristic(s) in which your candidate variety differs from the similar variety(ies)	Describe the expression of the characteristic(s) for the similar variety(ies)	Describe the expression of the characteristic(s) for <b>your</b> candidate variety				
Example	Fruit: length	1 - very short	3 - short				
Comments							

TECHNICAL	_QUESTIC	NNAIRE	Page {x} of {y}	Reference Number:				
#7. Additional information which may help in the examination of the variety								
7.1 In addition to the information provided in sections 5 and 6, are there any additional characteristics which may help to distinguish the variety?								
	Yes	[]	No [ ]					
	(If yes, please provide details)							
7.2 Are there any special conditions for growing the variety or conducting the examination?								
	Yes	[]	No [ ]					
	(If yes, please provide details)							
7.3 Other information								
• It is strongly recommended to add a representative color image of the fruits of the variety to the TQ.								
The photograph will provide a visual illustration of the candidate variety which supplements the information provided in the Technical Questionnaire. The key points to consider when taking a photograph of the candidate variety are:  - Indication of the date and geographic location  - Correct labeling (breeder's reference)  - Good quality printed photograph (minimum 10 cm x 15 cm) and/or sufficient resolution electronic format version (minimum 960 x 1280 pixels)  Further guidance on providing photographs with the Technical Questionnaire is available at:								
http://www.u	pov.int/edo	cs/tgpdocs/	en/tgp_7.pdf	I Questionnaire is available at:				
i ne iink prov	/ided may i	pe deleted b	y members of the Union when develop	ing authorities own test guidelines.]				
Resistance to pest and diseases								
• Type	e of culture	: [ ] under	glass [ ] in the open					

#

TECHNICAL

QUESTIONNAIRE	Page {x} of {y}	Refere	ence Nun	nber:				
8. Authorization for release								
(a) Does the variety require prior authorization for release under legislation concerning the protection of the environment,								
human and animal health?	human and animal health?							
Yes [] No []	Yes [] No []							
(b) Has such authorization b	(b) Has such authorization been obtained?							
Yes [] No []	No [ ]							
If the answer to (b) is yes, p	If the answer to (b) is yes, please attach a copy of the authorization.							
9. Information on plant material	to be examined or submitted for	examination						
9.1 The expression of a characteristic or several characteristics of a variety may be affected by factors, such as pests and disease, chemical treatment (e.g. growth retardants or pesticides), effects of tissue culture, different rootstocks, scions taken from different growth phases of a tree, etc.								
9.2 The plant material should not have undergone any treatment which would affect the expression of the characteristics of the variety, unless the competent authorities allow or request such treatment. If the plant material has undergone such treatment, full details of the treatment must be given. In this respect, please indicate below, to the best of your knowledge, if the plant material to be examined has been subjected to:								
(a) Microorganisms (e.	g. virus, bacteria, phytoplasma)	Yes []	No [ ]					
(b) Chemical treatment	t (e.g. growth retardant, pesticide	e) Yes[]	No [ ]					
(c) Tissue culture		Yes []	No [ ]					
(d) Other factors		Yes[]	No [ ]					
Please provide details for	where you have indicated "yes".							
9.3 Has the plant material to be	examined been tested for the pr	resence of virus	s or other	pathogens?				
Yes []	F.							
(please provide details as specified by the Authority)								
No []								
10. I hereby declare that, to the best of my knowledge, the information provided in this form is correct:								
Applicant's name								
Signature			Date					

[End of document]