

TG/FAGOP(proj.7) ORIGINAL: English DATE: 2012-01-26

INTERNATIONAL UNION FOR THE PROTECTION OF NEW VARIETIES OF PLANTS

GENEVA

# DRAFT

# BUCKWHEAT

UPOV Code: FAGOP\_ESC

Fagopyrum esculentum Moench

# GUIDELINES

# FOR THE CONDUCT OF TESTS

# FOR DISTINCTNESS, UNIFORMITY AND STABILITY

prepared by an expert from Japan

to be considered by the

Technical Committee at its forty-eighth session, to be held in Geneva from March 26 to 28, 2012

Alternative Names:\*

Botanical name	English	French	German	Spanish
Fagopyrum esculentum Moench, (Fagopyrum sagittatum Gilib.)	Buckwheat	Blé noir, Sarrasin	Buchweizen	Alforfón, Trigo sarranceno

The purpose of these guidelines ("Test Guidelines") is to elaborate the principles contained in the General Introduction (document TG/1/3), and its associated TGP documents, into detailed practical guidance for the harmonized examination of distinctness, uniformity and stability (DUS) and, in particular, to identify appropriate characteristics for the examination of DUS and production of harmonized variety descriptions.

# ASSOCIATED DOCUMENTS

These Test Guidelines should be read in conjunction with the General Introduction and its associated TGP documents.

<sup>&</sup>lt;sup>\*</sup> These names were correct at the time of the introduction of these Test Guidelines but may be revised or updated. [Readers are advised to consult the UPOV Code, which can be found on the UPOV Website (www.upov.int), for the latest information.]

#### TG/FAGOP(proj.7) Buckwheat, 2012-01-26 - 2 -

# TABLE OF CONTENTS

# PAGE

1.	SUE	BJECT OF THESE TEST GUIDELINES	3
2.	MA	TERIAL REQUIRED	3
3.	ME	ΓHOD OF EXAMINATION	3
	3.1	Number of Growing Cycles	3
	3.2	Testing Place	3
	3.3	Conditions for Conducting the Examination	3
	3.4	Test Design	4
	3.5	Additional Tests	4
4.	ASS	ESSMENT OF DISTINCTNESS, UNIFORMITY AND STABILITY	4
	4.1	Distinctness	4
	4.2	Uniformity	5
	4.3	Stability	5
5.	GRO	DUPING OF VARIETIES AND ORGANIZATION OF THE GROWING TRIAL	5
6.	INT	RODUCTION TO THE TABLE OF CHARACTERISTICS	5
	6.1	Categories of Characteristics	5
	6.2	States of Expression and Corresponding Notes	5
	6.3	Types of Expression	7
	6.4	Example Varieties	7
	6.5	Legend	8
7.		BLE OF CHARACTERISTICS/TABLEAU DES	
		ACTÈRES/MERKMALSTABELLE/TABLA DE CARACTERES	
8.	EXF	LANATIONS ON THE TABLE OF CHARACTERISTICS14	
	8.1	Explanations covering several characteristics	
	8.2	Explanations for individual characteristics	4
	8.3	Phenological growth stages	7
9.	LIT	ERATURE1	8
10.	TEC	HNICAL QUESTIONNAIRE19	9

# 1. <u>Subject of these Test Guidelines</u>

These Test Guidelines apply to all varieties of Fagopyrum esculentum Moench.

# 2. <u>Material Required</u>

2.1 The competent authorities decide on the quantity and quality of the plant material required for testing the variety and when and where it is to be delivered. Applicants submitting material from a State other than that in which the testing takes place must ensure that all customs formalities and phytosanitary requirements are complied with.

2.2 The material is to be supplied in the form of seed.

2.3 The minimum quantity of plant material, to be supplied by the applicant, should be:

500 g of seed.

The seed should meet the minimum requirements for germination, species and analytical purity, health and moisture content, specified by the competent authority. In cases where the seed is to be stored, the germination capacity should be as high as possible and should be stated by the applicant.

2.4 The plant material supplied should be visibly healthy, not lacking in vigor, nor affected by any important pest or disease.

2.5 The plant material should not have undergone any treatment which would affect the expression of the characteristics of the variety, unless the competent authorities allow or request such treatment. If it has been treated, full details of the treatment must be given.

# 3. <u>Method of Examination</u>

# 3.1 Number of Growing Cycles

The minimum duration of tests should normally be two independent growing cycles.

# 3.2 Testing Place

Tests are normally conducted at one place. In the case of tests conducted at more than one place, guidance is provided in TGP/9 "Examining Distinctness".

# 3.3 Conditions for Conducting the Examination

3.3.1 The tests should be carried out under conditions ensuring satisfactory growth for the expression of the relevant characteristics of the variety and for the conduct of the examination.

# 3.3.2 Stage of development for the assessment

The optimum stage of development for the assessment of each characteristic is indicated by a number in the second column of the Table of Characteristics. The stages of development denoted by each number are described in Chapter 8.2.

# 3.4 Test Design

Each test should be designed to result in a total of at least 100 plants, which should be divided between at least 2 replicates.

# 3.5 Additional Tests

Additional tests, for examining relevant characteristics, may be established.

# 4. <u>Assessment of Distinctness, Uniformity and Stability</u>

# 4.1 Distinctness

# 4.1.1 General Recommendations

It is of particular importance for users of these Test Guidelines to consult the General Introduction prior to making decisions regarding distinctness. However, the following points are provided for elaboration or emphasis in these Test Guidelines.

# 4.1.2 Consistent Differences

The differences observed between varieties may be so clear that more than one growing cycle is not necessary. In addition, in some circumstances, the influence of the environment is not such that more than a single growing cycle is required to provide assurance that the differences observed between varieties are sufficiently consistent. One means of ensuring that a difference in a characteristic, observed in a growing trial, is sufficiently consistent is to examine the characteristic in at least two independent growing cycles.

# 4.1.3 Clear Differences

Determining whether a difference between two varieties is clear depends on many factors, and should consider, in particular, the type of expression of the characteristic being examined, i.e. whether it is expressed in a qualitative, quantitative, or pseudo-qualitative manner. Therefore, it is important that users of these Test Guidelines are familiar with the recommendations contained in the General Introduction prior to making decisions regarding distinctness.

# 4.1.4 Number of Plants / Parts of Plants to be Examined

Unless otherwise indicated, for the purposes of distinctness, all observations on single plants should be made on 60 plants or parts taken from each of 60 plants and any other observations made on all plants in the test, disregarding any off-type plants. In the case of observations of parts taken from single plants, the number of parts to be taken from each of the plants should be 1.

# 4.1.5 Method of Observation

The recommended method of observing the characteristic for the purposes of distinctness is indicated by the following key in the second column of the Table of Characteristics (see document TGP/9 "Examining Distinctness", Section 4 "Observation of characteristics"):

#### TG/FAGOP(proj.7) Buckwheat, 2012-01-26 - 5 -

MG: single measurement of a group of plants or parts of plants

- MS: measurement of a number of individual plants or parts of plants
- VG: visual assessment by a single observation of a group of plants or parts of plants
- VS: visual assessment by observation of individual plants or parts of plants

Type of observation: visual (V) or measurement (M)

"Visual" observation (V) is an observation made on the basis of the expert's judgment. For the purposes of this document, "visual" observation refers to the sensory observations of the experts and, therefore, also includes smell, taste and touch. Visual observation includes observations where the expert uses reference points (e.g. diagrams, example varieties, side-by-side comparison) or non-linear charts (e.g. color charts). Measurement (M) is an objective observation against a calibrated, linear scale e.g. using a ruler, weighing scales, colorimeter, dates, counts, etc.

Type of record: for a group of plants (G) or for single, individual plants (S)

For the purposes of distinctness, observations may be recorded as a single record for a group of plants or parts of plants (G), or may be recorded as records for a number of single, individual plants or parts of plants (S). In most cases, "G" provides a single record per variety and it is not possible or necessary to apply statistical methods in a plant-by-plant analysis for the assessment of distinctness."

In cases where more than one method of observing the characteristic is indicated in the Table of Characteristics (e.g. VG/MG), guidance on selecting an appropriate method is provided in document TGP/9, Section 4.2.

# 4.2 Uniformity

4.2.1 It is of particular importance for users of these Test Guidelines to consult the General Introduction prior to making decisions regarding uniformity. However, the following points are provided for elaboration or emphasis in these Test Guidelines:

4.2.2 The assessment of uniformity should be according to the recommendations for cross-pollinated varieties in the General Introduction.

# 4.3 Stability

4.3.1 In practice, it is not usual to perform tests of stability that produce results as certain as those of the testing of distinctness and uniformity. However, experience has demonstrated that, for many types of variety, when a variety has been shown to be uniform, it can also be considered to be stable.

4.3.2 Where appropriate, or in cases of doubt, stability may be further examined by testing a new seed stock to ensure that it exhibits the same characteristics as those shown by the initial material supplied.

#### TG/FAGOP(proj.7) Buckwheat, 2012-01-26 - 6 -

# 5. <u>Grouping of Varieties and Organization of the Growing Trial</u>

5.1 The selection of varieties of common knowledge to be grown in the trial with the candidate varieties and the way in which these varieties are divided into groups to facilitate the assessment of distinctness are aided by the use of grouping characteristics.

5.2 Grouping characteristics are those in which the documented states of expression, even where produced at different locations, can be used, either individually or in combination with other such characteristics: (a) to select varieties of common knowledge that can be excluded from the growing trial used for examination of distinctness; and (b) to organize the growing trial so that similar varieties are grouped together.

5.3 The following have been agreed as useful grouping characteristics:

- (a) Time of beginning of flowering (characteristic 5)
- (b) Plant: height (characteristic 7)
- (c) Flower: color of petals (characteristic 11)
- (d) Stem: number of nodes (characteristic 15)
- (e) Time of maturity (characteristic 17)
- (f) Seed: skin color (characteristic 20)

5.4 Guidance for the use of grouping characteristics, in the process of examining distinctness, is provided through the General Introduction and document TGP/9 "Examining Distinctness".

# 6. <u>Introduction to the Table of Characteristics</u>

- 6.1 *Categories of Characteristics* 
  - 6.1.1 Standard Test Guidelines Characteristics

Standard Test Guidelines characteristics are those which are approved by UPOV for examination of DUS and from which members of the Union can select those suitable for their particular circumstances.

# 6.1.2 Asterisked Characteristics

Asterisked characteristics (denoted by \*) are those included in the Test Guidelines which are important for the international harmonization of variety descriptions and should always be examined for DUS and included in the variety description by all members of the Union, except when the state of expression of a preceding characteristic or regional environmental conditions render this inappropriate.

# 6.2 States of Expression and Corresponding Notes

6.2.1 States of expression are given for each characteristic to define the characteristic and to harmonize descriptions. Each state of expression is allocated a corresponding numerical note for ease of recording of data and for the production and exchange of the description.

6.2.2 In the case of qualitative and pseudo-qualitative characteristics (see Chapter 6.3), all relevant states of expression are presented in the characteristic. However, in the case of quantitative characteristics with 5 or more states, an abbreviated scale may be used to minimize the size of the Table of Characteristics. For example, in the case of a quantitative characteristic with 9 states, the presentation of states of expression in the Test Guidelines may be abbreviated as follows:

State	Note
small	3
medium	5
large	7

However, it should be noted that all of the following 9 states of expression exist to describe varieties and should be used as appropriate:

State	Note
very small	1
very small to small	2
small	3
small to medium	4
medium	5
medium to large	6
large	7
large to very large	8
very large	9

6.2.3 Further explanation of the presentation of states of expression and notes is provided in document TGP/7 "Development of Test Guidelines".

# 6.3 Types of Expression

An explanation of the types of expression of characteristics (qualitative, quantitative and pseudo-qualitative) is provided in the General Introduction.

#### 6.4 Example Varieties

Where appropriate, example varieties are provided to clarify the states of expression of each characteristic.

TG/FAGOP(proj.7) Buckwheat, 2012-01-26 - 8 -

6.5Legend(\*)Asterisked characteristic- see Chapter 6.1.2QLQualitative characteristic- see Chapter 6.3QNQuantitative characteristic- see Chapter 6.3PQPseudo-qualitative characteristic- see Chapter 6.3MG, MS, VG, VS- see Chapter 4.1.5

(a)-(b) See Explanations on the Table of Characteristics in Chapter 8.1

(+) See Explanations on the Table of Characteristics in Chapter 8.2

09-99 See Explanations on the Table of Characteristics in Chapter 8.3

C special test

# TG/FAGOP(proj.7) Buckwheat/Blé noir/Buchweizen/Alforfón, 2012-01-26 - 9 -

# 7. <u>Table of Characteristics/Tableau des caractères/Merkmalstabelle/Tabla de caracteres</u>

		English	français	deutsch	español	Example Varieties/ Exemples/ Beispielssorten/ Variedades ejemplo	Note/ Nota
1.	С	Plant: ploidy	Plante : ploïdie	Pflanze: Ploidie	Planta: ploidía		
QL		diploid	diploïde	dipoid	diploide	Shinano No.1	2
		tetraploid	tétraploïde	tetrapoid	tetraploide	Miyazaki-ohtsubu	4
2.	09 VG	Cotyledon: anthocyanin coloration	Cotylédon : pigmentation anthocyanique	Keimblatt: Anthocyanfärbung	Cotiledón: pigmentación antociánica		
QN		absent or very weak	nulle ou très faible	fehlend oder sehr gering	ausente o muy débil	Aelita	1
		weak	faible	gering	débil	Astoria, Shinano No.1	3
		medium	moyenne	mittel	media	Miyazaki-ohtsubu	5
		strong	forte	stark	fuerte	Rubra	7
3.	51 VG	Stem: anthocyanin coloration	Tige : pigmentation anthocyanique	Stengel: Anthocyanfärbung	Tallo: pigmentación antociánica		
QN		absent or weak	nulle ou faible	fehlend oder gering	ausente o débil	Shinano-natsusoba, Yangjeol	1
		medium	moyenne	mittel	media	Daesan, Takane ruby	2
		strong	forte	stark	fuerte	Shinei red	3
4.	51 VG	Inflorescence: anthocyanin coloration of bud	Inflorescence : pigmentation anthocyanique du bourgeon	Blüte: Anthocyanfärbung der Knospe	Inflorescencia: pigmentación antociánica de la yema		
QN		absent or very weak	nulle ou très faible	fehlend oder sehr gering	ausente o muy débil	Shinano No.1, Max	1
		wool	faible	gering	débil		3
		weak	luible				
		medium	moyenne	mittel	media	Lifago	5

# TG/FAGOP(proj.7) Buckwheat/Blé noir/Buchweizen/Alforfón, 2012-01-26 - 10 -

			с .		~ 1	Example Varieties/	<b>NT</b>
		English	français	deutsch	español	Exemples/ Beispielssorten/ Variedades ejemplo	Note/ Nota
5. (*) (+)	MG	Time of beginning of flowering	Époque de début de floraison	Zeitpunkt des Blühbeginns	Época del inicio de la floración		
QN		early	précoce	früh	precoz	Kitawasesoba, Vokiai	3
		medium	moyenne	mittel	media	Shinano No.1, Shinano-natsusoba, Zita	5
		late	tardive	spät	tardía	La Harpe, Shinei red	7
<b>6.</b> (+)	65 VG	Plant: growth type	Plante : type de croissance	Pflanze: Wuchstyp	Planta: hábito de crecimiento		
		1. (		h	le de musica e la	<b>W</b> '(	1
QL		determinate	déterminé	begrenzt wachsend	determinado	Kitawasesoba	1
		indeterminate	indéterminé	unbegrenzt wachsend	indeterminado	Kitanomashu	2
7. (*) (+)	65 MG	Plant: height	Plante : hauteur	Pflanze: Höhe	Planta: altura		
QN		short	basse	niedrig	baja	Shinano-natsusoba	3
		medium	moyenne	mittel	media	Shinano No.1	5
		tall	haute	hoch	alta	Miyazaki-ohtsubu	7
8.	65	Leaf blade: shape of		Blattspreite: Form	Limbo: forma de la		
(+)	VG	base	la base	der Basis	base		
PQ	(a)	truncate	tronquée	abgestumpft	truncada		1
		weakly cordate	légèrement cordiforme	leicht herzförmig	ligeramente cordiforme	Shinano No.1, Shinano-natsusoba	2
		strongly cordate	fortement cordiforme	stark herzförmig	fuertemente cordiforme	Miyazaki-ohtsubu	3
		sagittate	sagittée	pfeilspitzenförmig	sagitada	Daesan	4

# TG/FAGOP(proj.7) Buckwheat/Blé noir/Buchweizen/Alforfón, 2012-01-26 - 11 -

		English	français	deutsch	español	Example Varieties/ Exemples/ Beispielssorten/ Variedades ejemplo	Note/ Nota
9.	65 VG	Leaf blade: intensity of green color	Limbe : intensité de la couleur verte	Blattspreite: Intensität der Grünfärbung	Limbo: intensidad del color verde		
QN	(a)	light	claire	hell	clara	Smuglianka, Takane ruby	1
		medium	moyenne	mittel	media	Luba, Panda, Shinano No.1	2
		dark	forte	dunkel	oscura	Miyazaki-ohtsubu, Vokiai	3
10.	65 VG	Flower: size	Fleur : taille	Blüte: Größe	Flor: tamaño		
QN		small	petite	klein	pequeño	Shinano No.1	1
		medium	moyenne	mittel	medio	Shinano-natsusoba	2
		large	grande	groß	grande	Miyazaki-ohtsubu	3
11. (*)	65 VG	Flower: color of petals	Fleur : couleur des pétales	Blüte: Farbe der Blütenblätter	Flor: color de los pétalos		
PQ		white	blancs	weiß	blanco	Shinano No.1, Yangjeol	1
		light green	vert clairs	hellgrün	verde claro	Zelenotsvetkovaya 90	2
		light red	rouge clair	hellrot	rojo claro	Shinei red	3
		dark red	rouge foncé	dunkelrot	rojo oscuro	Takane ruby	4
12. (+)	65 VG	Flower: length of pedicel	Fleur : longueur du pédicelle	Blüte: Länge des Blütenstiels	Flor: longitud del pedicelo		
QN		short	court	kurz	corta	Miyazaki-ohtsubu	1
-		medium	moyen	mittel	media	Shinano No.1	2
		long	long	lang	larga		3
13. (+)	65 VG	Plant: total number of flower clusters	Plante : nombre total d'amas de fleurs	Pflanze: Gesamtzahl der Blütentrauben	Planta: número tota de racimos florales	1	
QN		few	petit	wenige	bajo	Shinano-natsusoba	1
		medium	moyen	mittel	medio	Shinano No.1	2
		many	grand	viele	alto	Miyazaki-ohtsubu	3

# TG/FAGOP(proj.7) Buckwheat/Blé noir/Buchweizen/Alforfón, 2012-01-26 - 12 -

		English	français	deutsch	español	Example Varieties/ Exemples/ Beispielssorten/ Variedades ejemplo	Note/ Nota
<b>14.</b> (+)	78 MS	Stem: length	Tige : longueur	Stengel: Länge	Tallo: longitud		
QN		short	courte	kurz	corta	Shinano-natsusoba	3
		medium	moyenne	mittel	media	Shinano No.1	5
		long	longue	lang	larga		7
15. (*)	78 MS	Stem: number of nodes	Tige : nombre de nœuds	Stengel: Anzahl der Knoten	Tallo: número de nudos		
QN		few	petit	wenige	bajo	Shinano-natsusoba	3
		medium	moyen	mittel	medio	Shinano No.1	5
		many	grand	viele	alto	Takane ruby	7
<b>16.</b> (+)	78 MS	Stem: diameter	Tige : diamètre	Stengel: Durchmesser	Tallo: diámetro		
QN		small	petit	klein	pequeño	Shinano-natsusoba	1
		medium	moyen	mittel	medio	Shinano No.1	2
		large	grand	groß	grande		3
17. (*) (+)	89 MG	Time of maturity	Époque de maturité	Zeitpunkt der Reife	Época de madurez		
QN		early	précoce	früh	precoz	Shinano-natsusoba	3
		medium	moyenne	mittel	media	Shinano No.1	5
		late	tardive	spät	tardía	Shinei red	7
18.	99 MS/ VG	Seed: length	Semence : longueur	Samen: Länge	Semilla: longitud		
QN	(b)	short	courte	kurz	corta		1
		medium	moyenne	mittel	media	Shinano No.1	2
		long	longue	lang	larga	Miyazaki-ohtsubu	3

# TG/FAGOP(proj.7) Buckwheat/Blé noir/Buchweizen/Alforfón, 2012-01-26 - 13 -

		English	français	deutsch	español	Example Varieties/ Exemples/ Beispielssorten/ Variedades ejemplo	Note/ Nota
<b>19.</b> (+)	99 VG	Seed: shape	Semence : forme	Samen: Form	Semilla: forma		
PQ	(b)	elliptic	elliptique	elliptisch	elíptica	Kubokawa-zairai	1
		ovate	ovale	eiförmig	ovado		2
		trullate	trullée	rautenförmig	rómbica	Shinano No.1, Yangjeol	3
20. (*)	99 VG	Seed: skin color	Semence : couleur de l'épiderme	Samen: Farbe der Haut	Semilla: color de la piel		
PQ	(b)	grey	gris	grau	gris	La Harpe	1
		medium brown	brun moyen	mittelbraun	marrón medio	Daesan, Kora, Luba, Panda, Takane ruby, Zita	2
		dark brown	brun foncé	dunkelbraun	marrón oscuro	Ilija, Shinano No.1, Yangjeol	3
		black	noir	schwarz	negro	Czernoplodnaja, Shinano-natsusoba, Smuglianka	4
21.	99 MG	Seed: 1000 seed weight	Semence : poids de 1 000 semences	Samen: Gewicht von 1 000 Samen	Semilla: peso de 1000 semillas		
QN	(b)	low	petit	gering	pequeño	Kora, La Harpe, Luba, Panda, Shinei red	3
		medium	moyen	mittel	mediano	Shinano No.1, Smuglianka, Zita	5
		high	élevé	hoch	grande	Ilija, Kara Dag, Kitawasesoba, Lena, Vokiai	7

# 8. <u>Explanations on the Table of Characteristics</u>

# 8.1 Explanations covering several characteristics

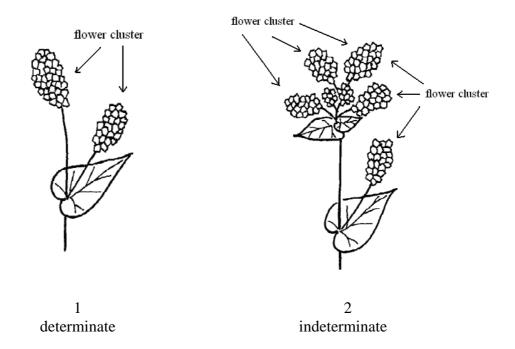
- (a) all observations on leaves should be observed on leaves from the middle part of the plant
- (b) all observations on seeds should be observed on ripened seeds from the upper part of the plant

# 8.2 *Explanations for individual characteristics*

# Ad. 5: Time of beginning of flowering

The time when 10% of plants have at least one open flower.

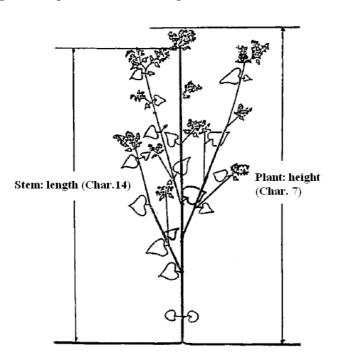
### Ad. 6: Plant: growth type Ad. 13: Plant: total number of flower clusters



If the terminal inflorescence of the main stem has one to two flower clusters, the variety belongs to the determinate growth type. If it has five or more flower clusters, the variety belongs to the indeterminate (unlimited) growth type.

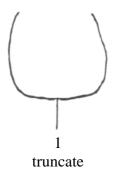
The total number of flower clusters per plant should be observed.

Ad. 7: Plant: height Ad. 14: Stem: length



For plant height, the natural height should be measured.

Ad. 8: Leaf blade: shape of base







2 weakly cordate

3 strongly cordate

4 sagittate

# Ad. 12: Flower: length of pedicel



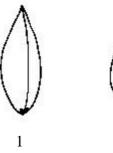
# Ad. 16: Stem: diameter

To be measured on central part of internode between first and second node on main stem.

# Ad. 17: Time of maturity

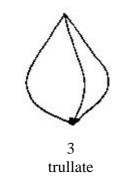
The time when 80% of seeds show fully-ripe color.

# Ad. 19: Seed: shape



elliptic

2 ovate



# 8.3 *Phenological growth stages*

The growth stages are adapted from the BBCH scale (Meyer, 1997) as follows:

Code	Description
Principal growth stage 0	Sprouting
09	Emergence: Cotyledons break through soil surface
Principal growth stage 5	Inflorescence emergence
51	Inflorescence buds visible
Principal growth stage 6	Flowering
65	Full flowering: about 50% of flowers open
Principal growth stage 7	Development of seed
78	80% of seeds mature
Principal growth stage 8	Ripening or maturity of seed
89	Seed shows fully-ripe color
Principal growth stage 9	Senescence, beginning of dormancy
99	Harvested product

### 9. <u>Literature</u>

Hayashi, H., Honda, Y., Katsuta, M., etc., 2004: Varieties of Buckwheat. The Japan Buckwheat Association. Tokyo, JP.

Hoshikawa, K., 1980: Buckwheat in New Agricultural Crops. Yokendo. Tokyo, JP, pp. 400-409.

Meyer, U. (Ed.), 1997: Growth stages of mono- and dicotyledonous plants: BBCH Monograph. Biologische Bundesanstalt für Land- und Forstwirtschaft (ed.). Blackwell Wiss.-Verlag. Wien, AT, pp. 100-105.

Shigemori, I., Honda, Y., etc., 2003: Test Guideline for Buckwheat. Ando. Nagano, JP, pp. 5-47.

# TG/FAGOP(proj.7) Buckwheat, 2012-01-26 - 19 -

10. <u>Technical Questionnaire</u>

TEC	CHNICAL QUESTIONNAIRE	Page {x} of {y}	Reference Number:
			Application date: (not to be filled in by the applicant)
		CHNICAL QUESTION	NAIRE on for plant breeders' rights
1.	Subject of the Technical Que	stionnaire	
		Fagopyrum esculentum I Syn. Fagopyrum sagitta	
	1.2 Common name	Buckwheat	
2.	Applicant		
	Name		
	Address		
	Telephone No.		
	Fax No.		
	E-mail address		
	Breeder (if different from ap	olicant)	
3.	Proposed denomination and l	preeder's reference	
	Proposed denomination (if available)		
	Breeder's reference		

# TG/FAGOP(proj.7) Buckwheat, 2012-01-26 - 20 -

TECHNICAL	QUESTIONNAIRE	Page $\{x\}$ of $\{y\}$	Reference Number:
	on on the breeding sch eding scheme	neme and propagation of	of the variety
Variety re	sulting from:		
4.1.	1 Crossing		
	(a) controlled c (please state	ross parent varieties)	[ ]
	e parent	) x ( male p	parent
	(b) partially kno (please state	own cross known parent variety(	[ ] ies))
	e parent	) x ( male p	parent
	(c) unknown cr	OSS	[ ]
4.1.	2 Mutation (please state parer	at variety)	[ ]
4.1.	~	e and when discovered	[ ]
4.1.	4 Other (please provide de	etails)	[ ]
<u> </u>			

<sup>&</sup>lt;sup>#</sup> Authorities may allow certain of this information to be provided in a confidential section of the Technical Questionnaire.

# TG/FAGOP(proj.7) Buckwheat, 2012-01-26 - 21 -

TECHNICAL QUES	TIONNAIRE Page {x} o	f {y} Reference Number:	
4.2 Method of propa	agating the variety		
(a)	Cross-pollination	[]	
(b)	Self-pollination	[ ]	
(c)	Other (please provide details)	[ ]	

# TG/FAGOP(proj.7) Buckwheat, 2012-01-26 - 22 -

TECH	HNICAL QUESTIONNAIRE Page {x} of {y} Reference	e Number:	
	Characteristics of the variety to be indicated (the number in sponding characteristic in Test Guidelines; please mark sponds).		
	Characteristics	Example Varieties	Note
5.1 (5)	Time of beginning of flowering		
	very early		1[]
	very early to early		2[]
	early	Kitawasesoba, Vokiai	3[]
	early to medium		4[]
	medium	Shinano No.1, Shinano-natsusoba, Zita	5[]
	medium to late		6[]
	late	La Harpe, Shinei red	7[]
	late to very late		8[]
	very late		9[]
5.2 (7)	Plant: height		
	very short		1[]
	very short to short		2[]
	short	Shinano-natsusoba	3[]
	short to medium		4[]
	medium	Shinano No.1	5[]
	medium to tall		6[]
	tall	Miyazaki-ohtsubu	7[]
	tall to very tall		8[]
	very tall		9[]

# TG/FAGOP(proj.7) Buckwheat, 2012-01-26 - 23 -

TECHNICAL QUESTIONNAIRE		Page {x} of {y}	Reference	Number:	
	Characteristics			Example Varieties	Note
5.3 (11)	Flower: color of petals				
	white			Shinano No.1, Yangjeol	1[]
	light green			Zelenotsvetkovaya 90	2[]
	light red			Shinei red	3[]
	dark red			Takane ruby	4[]
5.4 (15)	Stem: number of nodes				
	very few				1[]
	very few to few				2[]
	few			Shinano-natsusoba	3[]
	few to medium				4[]
	medium			Shinano No.1	5[]
	medium to many				6[]
	many			Takane ruby	7[]
	many to very many				8[]
	very many				9[]
5.5 (17)	Time of maturity				
	very early				1[]
	very early to early				2[]
	early			Shinano-natsusoba	3[]
	early to medium				4[]
	medium			Shinano No.1	5[]
	medium to late				6[]
	late			Shinei red	7[]
	late to very late				8[]
	very late				9[]

# TG/FAGOP(proj.7) Buckwheat, 2012-01-26 - 24 -

TECI	HNICAL QUESTIONNAIRE	Page {x} of {y}	Reference Number:	
	Characteristics		Example Varieties	Note
5.6 (20)	Seed: skin color			
	grey		La Harpe	1[]
	medium brown		Daesan, Kora, Luba, Panda, Takane ruby, Zita	2[]
	dark brown		Ilija, Shinano No.1, Yangjeol	3[]
	black		Czernoplodnaja, Shinano-natsusoba, Smuglianka	4[]

#### TG/FAGOP(proj.7) Buckwheat, 2012-01-26 - 25 -

TECHNICAL QUESTIONNAIRE	Page $\{x\}$ of $\{y\}$	Reference Number:

# 6. Similar varieties and differences from these varieties

Please use the following table and box for comments to provide information on how your candidate variety differs from the variety (or varieties) which, to the best of your knowledge, is (or are) most similar. This information may help the examination authority to conduct its examination of distinctness in a more efficient way.

Denomination(s) of	Characteristic(s) in	Describe the expression	Describe the
variety(ies) similar to	which your candidate	of the characteristic(s)	expression of the
your candidate variety variety differs from the		for the similar	characteristic(s) for
	similar variety(ies)	variety(ies)	your candidate variety
Example	Plant: height	short	medium

Comments:

#### TG/FAGOP(proj.7) Buckwheat, 2012-01-26 - 26 -

TEC	HNICAL QUESTIONNA	IRE Pa	ige {	[x} c	of {y}	Reference Number:	
<sup>#</sup> 7.	Additional information which may help in the examination of the variety						
7.1	In addition to the information provided in sections 5 and 6, are there any additional characteristics which may help to distinguish the variety?						
	Yes []	N	C	[	]		
	(If yes, please provide de	tails)					
7.2	Are there any special cor	ditions fo	or gr	owi	ng the vari	ety or conducting the examination?	
	Yes []	N	С	[	]		
	(If yes, please provide de	tails)					
7.3	Other information						
8.	Authorization for release						
	(a) Does the variety re the protection of the envi					r release under legislation concerning health?	
	Yes []		No	)	[]		
	(b) Has such authoriza	tion been	obta	aine	d?		
	Yes []		No	)	[]		
	If the answer to (b) is yes	s, please a	ittac	h a c	copy of the	authorization.	

<sup>&</sup>lt;sup>#</sup> Authorities may allow certain of this information to be provided in a confidential section of the Technical Questionnaire.

#### TG/FAGOP(proj.7) Buckwheat, 2012-01-26 - 27 -

TECHNICAL QUESTIONNAIRE	Page $\{x\}$ of $\{y\}$	Reference Number:

9. Information on plant material to be examined or submitted for examination.

9.1 The expression of a characteristic or several characteristics of a variety may be affected by factors, such as pests and disease, chemical treatment (e.g. growth retardants or pesticides), effects of tissue culture, different rootstocks, scions taken from different growth phases of a tree, etc.

9.2 The plant material should not have undergone any treatment which would affect the expression of the characteristics of the variety, unless the competent authorities allow or request such treatment. If the plant material has undergone such treatment, full details of the treatment must be given. In this respect, please indicate below, to the best of your knowledge, if the plant material to be examined has been subjected to:

	(a)	Microorganisms (e.g. virus, bacteria, phytoplasma)	Yes []	No [ ]
	(b)	Chemical treatment (e.g. growth retardant, pesticide)	Yes []	No [ ]
	(c)	Tissue culture	Yes [ ]	No [ ]
	(d)	Other factors	Yes []	No [ ]
	Pleas	se provide details for where you have indicated "yes".		
10. form	I her is cor	reby declare that, to the best of my knowledge, the information rect:	nation provid	led in this
	Appl	icant's name		
	Signa	Date		

[End of document]